


Presentation Part Number: WM 555.6039

Block of 2 small drawers height 80 mm (compatible only with Medium and Heavy Duty WorkiMed Carts)






This telescopic drawer unit is fixed to the base of the medical trolley column with the included column rail adapters. It will allow you to store medical consumables.

On top of the drawer is a 490 x 300 mm work surface which improves the working space.

Inside the drawer is a  $40 \times 30 \times 5$  cm ISO tray which allows the drawer to be partitioned to improve product storage. Dividers can be supplied as an option.

The internal dimensions of the drawer are W 420 x D 397 x H 80 mm






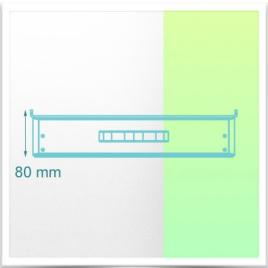




Presentation Part Number: WM 555.6039

Block of 2 small drawers height 80 mm (compatible only with Medium and Heavy Duty WorkiMed Carts)







Internal dimensions 420 x 397 x 80 mm

Max load per drawer

5 Kg

Construction

Material: Aluminium

Colour

**RAL 9016 White / Aluminium** 



